4 A nice area



- **Goal:** talk about your city
- **Grammar:** there is/are
- Vocabulary: places in a city

Vocabulary and listening

- 1 Look at photos A-D and discuss the questions.
 - 1 What can you see in the photos?
 - 2 Do you live in a small or a big place?
 - **3** Do you like your home town? Why/Why not?
- Match the places in the box with pictures a-l.

bus station car park castle garage offices police station post office shops sports centre stadium theatre train station





3 a 4.1 Listen to the words in Exercise 2 and underline the stressed syllables.

bus station

- b Listen again and repeat.
- 4 a Read the descriptions and match them with the places in Exercise 2. Sometimes more than one answer is possible.
 - 1 You play or watch sport there.
 - 2 You buy things there.
 - **3** You send letters from there.
 - 4 You travel somewhere from there.
 - 5 You take your car there when it has a problem.
 - b Choose three other places in Exercise 2. Write a sentence for each one describing what you do there.
 - c Work in pairs. Read your sentences for your partner to guess the place.
- **5** a **1** 4.2 Listen to someone talking about their city. Which places in Exercise 2 do they talk about?
 - b Listen again and choose the correct alternatives.
 - **1** There are *a lot of/some* shops.
 - 2 There isn't *a*/some bus station.
 - **3** There aren't *any*/*a* train stations in other parts of town.
 - **4** There are *any/a lot of* visitors to the castle.
 - **5** There's *some/any* green space near the centre.
- Go to page 139 or your app for more vocabulary and practice.





Grammar

6 Read the grammar box and choose the correct alternatives.

There is/are

Use $There\ is(n't)/are(n't)$ to introduce places and things. Use:

a There is(n't) a/an + 1singular/plural noun

There's a cinema in my area.

There isn't a train station in my town.

b There are some + 2 singular/plural noun

There are some big parks in my city.

c Change *some* to *a lot of* + plural noun to describe a ³*small/big* quantity.

There are a lot of little shops.

d There aren't any + 4singular/plural noun

There aren't any offices in this part of the city.

e There is some/a lot of + 5countable/uncountable noun

There's some empty space in the centre.

- **7** a 4.3 Listen and notice how the words link together.
 - 1 There's a train station.
 - 2 There aren't any offices.

- b 4.4 Mark the linking in these sentences. Then listen and check.
 - **1** There are some cafés.
 - **2** There isn't a hospital.
 - **3** There are a lot of parks.
 - **4** There aren't any garages.
- c Listen again and repeat.
- 8 Choose the correct alternatives.

I love my city. There ¹is/are a lot of places for young people. In the centre, there are ²any/some cafés and there's ³a/an big cinema. There aren't ⁴a/any shops in my area, but in the centre ⁵there are/there's a big shopping centre where you can spend time with friends. There ⁵isn't/aren't a train station but there are ¹a lot of/any buses so it's easy to get around. Come and visit!

- **9** a Complete the sentences with *a*, *an*, *some*, *any* and *lot*.
 - There's ______hospital.
 There isn't ______train station.
 There are a ______of garages.
 There are ______cinemas.
 There aren't ______shops.
 There isn't ______police station.
 There are a ______of museums.
 - b Work in pairs. Which of the sentences in Exercise 9a are true where you live?

There's a hospital but there isn't a police station.

Go to page 122 or your app for more information and practice.

Speaking

PREPARE

10 Work in pairs. You're moving house and you want to decide which place to move to. Student A: Turn to page 155. Student B: Turn to page 152. Follow the instructions.

SPEAK

- 11 a Work in pairs. Talk about Towns A and B. Make notes about your partner's town.
 - b Work in pairs. Decide which of the places you'd like to move to. Use the Useful phrases to help you.

Useful phrases

Town A is good because there are lots of ...

What do you think?

I don't like Town B. There isn't ...

OK, so Town B?



4B

Homes

- **Goal:** describe your home
- Grammar: articles
- **Vocabulary:** things in a home

Vocabulary

- Discuss the questions.
 - 1 Do you live in a flat or house?
 - 2 How many rooms in a house can you name? *kitchen, bedroom ...*
- 2 a Match the words in the box with pictures A-J.

bath cupboard curtains downstairs fridge furniture garage garden shower upstairs wardrobe

 Complete the sentences with the words in the box in Exercise 2a.



- 1 The glasses are in the _____ next to the fridge.
- **2** We need some new _____. Maybe a new table and chairs.
- **3** Close the _____. It's dark outside.
- 4 The _____ isn't working. This milk isn't cold!
- 5 I don't need a ______, I always take a shower.
- **6** Put your clothes in the _____, not on the bed!
- 7 The weather is nice today let's sit in the _____

c Look at the photos. Which of the things in Exercise 2a can you see?

Go to page 140 or your app for more vocabulary and practice.



Reading

- 3 a Read the advertisement. Who would need a house like this?
 - **a** a single person

To buy: A three-bedroom house, in Walkley, Kent

An excellent home in a quiet area near good schools.

The furniture in every room is new and the bathroom has a new shower and a bath. Two bedrooms are large and one is small, but great for a young

child. All the bedrooms have wardrobes and beds. The kitchen has a big fridge and lots of cupboard space. There are also two garages and a big garden. The garden is perfect for parties in summer.



- **b** a family with children
- b Read the description again and answer the questions.
 - 1 Which things in the house are new?
 - **2** How many bedrooms does the house have?
 - **3** Which rooms in the house are big?
 - **4** What is in the kitchen?
 - **5** What is outside the house?
- c Work in pairs and answer the questions.
 - **1** What are the good things about the house?
 - 2 Are there any bad things?
 - **3** Is it a good place to live?

Grammar

4 a Read the grammar box and complete 1–3 with the, a/an or no article.

Articles

a Use ¹_____ with a singular noun when we first talk about it. It means 'one'.

This is **an** interesting house.

There's a big wardrobe in the bedroom.

b Use ²_____ when there is only one of something and in some phrases, e.g. at the weekend, in the evening, all the time, the first, the second.

The kitchen is big.

It's very dark in here in the morning.

The first bedroom is nice, but the second one is small.

c To mention something for the first time, use a/an. To mention it for the second time, use the.

There's **a** big garden. **The** garden is great for summer parties.

d Use ³_____ with plural countable nouns, uncountable nouns and some phrases, e.g. at/to school, at/to work, at night.

There are **curtains** in every room.

You can work at home.

- b Match sentences 1–5 with rules a–d in the grammar box. Use the underlined words to help you. You can use one rule more than once.
 - 1 There are flowers in the garden.
 - 2 It's cold in the evening.
 - **3** There's <u>a really comfortable sofa</u> in <u>the living room</u>.
 - 4 There are curtains in every room. The curtains are new.
 - 5 It's nice to be <u>at work</u>.
- 5 a 4.5 Listen to the sentences. When is *the* a short sound? When is it a longer sound?
 - 1 The bedroom's really big.
 - **2** All the furniture in the house is very modern.
 - **3** What's the address of the flat?
 - **4** The apartment's very comfortable.
 - b Listen again and repeat.
- Complete the sentences with a/an, the or no article (-).

1	The bedr	oom ha	IS	$_{-}$ big v	vindow.
_	1-1-1				

- 2 We have our breakfast outside at _____ weekend.
- **3** There's _____ lovely tree in our garden.
- 4 I like my flat, but _____ friends say it's small.
- **5** There's _____ shower and bath in the bathroom. ____ shower's really good.
- **6** We sit outside at _____ night in ____ garden.
- **7** I go to _____ work by bus in ____ mornings.
- **8** I do my work in _____ dining room in _____ evening.

7 a Complete the sentences so they are true about your home. Write *a*/ *an*/ *the* if necessary and a noun.

L	There's .	<u>a big sofa</u>	$_{\scriptscriptstyle -}$ in the living room.
2		is my fa	vourite room.

- **3** Outside, there's _____.
- 4 I spend a lot of time in _____
- 5 I don't like ______ in my home.
- b Describe your home to your partner. Use your sentences in Exercise 7a to help you.

There are eight rooms in my house – four downstairs and four upstairs. There's a big sofa in the living room and a large TV. I love it. It's my favourite room.

Go to page 122 or your app for more information and practice.

Speaking

PREPARE

8 a 4.6 You're going to describe a home. First, listen to Mark call an estate agent about a flat. Tick the things in the box he asks about.

the area nearby the cost of the flat the furniture the garden the neighbours the number of rooms parking what's in the bathroom

- b Listen again and answer the questions.
 - 1 How many rooms are there?
 - **2** What furniture is in the living room?
 - **3** What's in the bathroom?
 - 4 Has the flat got a garden?
 - **5** How far is the supermarket?
 - **6** How much is the flat per month?
- Work in pairs. Student A: Turn to page 156. Student
 B: Turn to page 158. Read your information. Plan what to say.

SPEAK

10 a Work in pairs. Student B: Ask Student A for information about the flat. Student A: Answer Student B's questions. Use the Useful phrases to help you.

Useful phrases

Hello, (Cathy) speaking.
I'm interested in the flat on (West Street).
I'd like to ask some questions.
Would you like to see the flat?
Yes, please./No, that's fine, thank you.

b Student B: Report back to the class. Do you want to rent the flat or not? Why/Why not?



4. Be prepared

- **Goal:** discuss what to take on a trip
- **Grammar:** need + noun, need + infinitive with to
- **Vocabulary:** equipment

Vocabulary and listening

- 1 a Match photos A-C with places 1-3.
 - 1 the Atacama desert
 - 2 the Arctic
 - **3** the Amazon rainforest
 - b Work in pairs. Discuss the questions.
 - 1 Would you like to visit the places in Exercise 1a?
 - 2 Are there any similar places in your country?
- 2 a Match the things in the box with pictures a-n.

backpack batteries blanket boots bowl gloves hat knife map warm clothes water bottle sunglasses







- b 4.7 Listen and check your answers.
- c Listen again and repeat.
- Work in pairs. Discuss which things in Exercise 2a are useful in the places in Exercise 1a.

I think the warm clothes are good for the Arctic. A knife is useful for all three situations.

- 4 a 4.8 Listen to an interview with an expert about what to do in one of the places in Exercise 1a and answer the questions.
 - **1** Which place does he talk about?
 - **2** Which things in Exercise 2a does he mention?
 - b Listen again and complete the sentences with one word.
 - 1 First, you need warm _
 - 2 You need to _____ warm.
 - 3 You need to _____ at night.
 - **4** You need a _____ so you can cover your head.
 - **5** You need to _____ help.
 - **6** Your body needs _____ to take food in.
 - c Work in pairs. Do you agree with the expert's advice? Why/Why not?

Go to your app for more practice.



Grammar

5 a Read the grammar box and choose the correct alternatives.

need + noun, need + infinitive with to

Use need + 1 noun/infinitive to say what objects are necessary in a situation.

You **need gloves**. It's cold outside.

We **need a knife** in the forest.

Adjectives go ²between/before 'need' and the noun.

I **need warm clothes** in the desert at night.

You **need a big blanket** in the desert at night.

Use need + 3 noun/infinitive with to to say what it is necessary to do in a situation.

You **need to stay** out of the sun.

We **need to move** at night.

Use don't/doesn't need to say what isn't necessary.

We **don't need warm clothes**. It's very hot there.

She doesn't need to make a fire in the day.

- b Look at the sentences in Exercise 4b again. Is need followed by a noun or infinitive with to in each one?
- 6 a 4.9 Listen to the sentences. Are to and a stressed or unstressed?
 - 1 We need to leave early.
 - 2 I need a water bottle.
 - **3** He needs to wear a hat in the sun.
 - 4 You need a big knife.
 - **5** They need to walk at night.
 - 6 I need a blanket.
 - b Listen again and repeat.

- Complete the sentences with *need* and the words in brackets.
 - _ (walk) slowly in the day. **1** You ___ You need to walk slowly in the day.
 - 2 I_____(bowl).
 - **3** She _____(gloves) because it's cold.
 - **4** We ______ (stay) dry.
 - **5** You _____ (find) food.
 - **6** They _____ (water bottle) when it's hot.
 - **7** I don't _____ (take) a mirror.
 - 8 They don't _____ __ (hats or gloves).
- 8 a Write two sentences for each situation, one with need + noun, one with need + infinitive, to say what you need.
 - 1 in a city you don't know I need a map. I need to use public transport.
 - 2 somewhere very hot
 - 3 somewhere very cold
 - 4 on an English course
 - 5 at a job interview
 - **6** cooking a meal for friends
 - b Work in pairs and compare your sentences in Exercise 8a. Are your ideas the same?
- Go to page 122 or your app for more information and practice.

Speaking

PREPARE

- 9 a 🚺 4.10 You're going to decide what things you need in a difficult situation. First, listen to Gavin and Kirsten deciding what they need. Which place in Exercise 1a are they talking about?
 - b Listen again. Which four things do they decide to take?
- 10 You're lost on an island. Choose five of the objects in Exercise 2a that you need and decide why. Make

SPEAK

11 a Work in pairs. Say which five objects you think you need and why. Agree on five things you need together. Use the Useful phrases to help you.

Useful phrases

First, we need to (find a place to sleep). So we

We can also use it to (cook with).

How many things is that?

b Work with another pair. Decide on the five things you need.




English in action

Goal: ask for information







Come and learn about the history of the world with our amazing collection of maps!

Dates: 1–30 June Open: 10–4 Tuesday to Sunday Cost: Free

- 1 Look at the adverts and answer the questions.
 - 1 What adverts can you see?
 - 2 How much is the gym?
 - **3** What time does the film start each evening?
 - 4 What can you see at the museum in June?
- 2 a 4.16 Listen to three conversations. Match them with the adverts. What information does each person want?
 - b Listen again and complete the sentences.

1	Excuse me, is the museum?
2	I take photos in there?
3	lsa gift shop?
4	It's the exit.
5	What time does the next film?
6	How much is a?
7	Where do I?
8	What time does the gymtonight?
9	Are there towels in the changing
	rooms?
10	are the changing rooms?

c Look at the Useful phrases and check your answers.

Useful phrases

Asking if something is near

Is there (a gift shop) (near here)?
Are there (any towels) in (the changing rooms)?

Asking/saying where things are

Where are (the changing rooms)? The (gift shop) is near the exit.

Asking about times

What time does the next film start? What time does (the gym) open/close (tonight/on Sundays)?

Asking about price

Is (the museum) free? How much is a ticket? Where do I pay?

Asking for permission

Can I take photos in (there/the museum)?

3 a 4.17 Listen to the Useful phrases. Underline the stressed words.

Is there a gift shop near here?

- b Listen again and repeat.
- 4 a Write the question for each answer.
 - 1 The next train arrives in six minutes.

 When does the next train arrive?
 - **2** The ticket office is over there next to the café.
 - **3** A ticket to London is £30.
 - 4 Yes, there is a gym near here. It's on Wallis Street.
 - 5 You pay at the ticket machines over there.
 - **6** No, there aren't any cinemas in the town.
 - 7 No, the concert isn't free. It costs £15.
 - 8 No, you can't take food into the theatre.
 - b Make questions using the prompts.
 - 1 What time / shops / open?
 - 2 How much / a taxi / to the airport?
 - **3** a swimming pool / near here?
 - 4 where / I / pay for / a train ticket?
 - **5** what time / the last bus?
 - **6** any parks / near here?
 - **7** where / the bus station?
 - 8 the city museum / free?
 - c Work in pairs. Take turns to ask and answer the questions in Exercise 4b.
- You're going to practise asking for information. Work in pairs. Student A: Turn to page 156. Student B: Turn to page 153. Read the information and make notes about what to say.
- 6 a Practise your conversations.
 - b Work with a different partner. Swap roles and practise the conversations again.



Chack and raffact

C	I	ieck and reflect	
1		omplete the sentences with places. You have the rst letter to help you.	5
	1	At lunchtime, I sit outside in the p and have my lunch.	
	2	I need some stamps from the po .	
	3	Let's go and watch a play at the t	
	4	I go to the gym at the s three or four times a week.	
	5	The next bus leaves at ten from the bs .	
	6	Is the football match at the s on Saturday?	
	7	There's a p on the next street. The police officers there are very helpful.	
2 a	Co	omplete the sentences with is, isn't, are or aren't.	
	1	1 There any cinemas in my town.	6
	2	There a big park.	
	3	There a stadium because it's only a small	
		town.	
	4	There some lovely clothes shops.	
	5	There any expensive cafés.	
	Е	There some interesting museums.	
	7	7 There any mobile phone shops.	
	8	There a big post office.	
b	W	ork in pairs. Change the sentences in Exercise 2a so	
	th	ney are true for your town or city.	
		There are two cinemas in my town.	
		There isn't a big park but there are three small ones.	
3 a	Co	omplete the sentences with one word.	
	1	There a cinema here but there's one in the	
		next town.	7
	2	There two big supermarkets near my house.	
	3	The park here is lovely are a lot of beautiful	
		trees and flowers.	
		There aren't good restaurants in this area.	
		There a library here but there's a book shop.	
	6	It's a small town but there are interesting	

- b Work in pairs. Talk about things in your town/city.
- 4 a Complete the text with a/an, the or no article (-).

buildings.

My bedroom is my favourite room in my house. It's
1 big room. On one side, there's 2 double bed.
On the other side, there's 3 sofa and
4 big TV. I sit there and watch a film on 5 TV in
⁶ evenings. The view from ⁷ window is pretty.
There's 8 park and a lot of trees. In 9 winter,
I sit at 10 home and look out of 11 window. I
watch ¹² people play football in the park. In ¹³
summer, I go to the park and sit in 14 sun.

b Work in pairs. Describe your favourite room in your house.

My favourite room is my bedroom. There's a small double bed.

5	Complete the	sentences with	the correct words.
---	--------------	----------------	--------------------

- 1 We don't have a q_____e, so it's difficult to park the car sometimes.
- 2 The bathroom has a s_____r, but it doesn't have a b____h.
- 3 I have a few big w_____s, because I have so many clothes.
- 4 The c____s in my kitchen are all full.5 The f____e in my house is so old. I need a new sofa and a new table.
- **6** The c____s in my bedroom are a horrible colour.
- 7 My f_____e is not cold enough. Sometimes the food goes bad quickly.

a Complete the sentences with the words in the box.

	oatteries blanket can gloves knife Brunglasses
	Where are my? My hands are cold. My radio is broken. Maybe it needs some new
3	The sun's bright outside. You need to wear your
4	I can't open this of soup. Can you help me?
5	Have you got a? I need to cut this meat.
	It's cold tonight. Do you want an extra for your bed?

b Work in pairs. Which objects in Exercise 6a are useful for very cold places? Why?

Complete the sentences and questions with one word.

- we need to buy for dinner tonight? **1** What ____
- **2** You _____ need a coat. It's warm outside.
- ___ some water. I'm really thirsty.
- **4** Rob needs _____ buy some milk at the shop.
- **5** Sara's car is really old. She _____ a new one.
- **6** Ellie _____ need a new coat. Her old one is fine.

Reflect

How confident do you feel about the statements below? Write 1-5 (1 = not very confident, 5 = very confident).


- I can talk about my city.
- I can describe my home.
- I can discuss what to take on a trip
- I can ask for information.





Develop your writing

- **Goal:** write a description
- **Focus:** using word order correctly



- 1 Look at the photo and discuss the questions.
 - 1 Where do you think this town is?
 - 2 What things can you see in the photo?
- 2 a Read about the city in the photo and check your ideas in Exercise 1.

Toruń – my home town

I live in a small city called Toruń, in the north of Poland. It's about three hours from Warsaw, the capital city.

Toruń is a very old city – over a thousand years old! There's a castle in the old town and it's nearly 800 years old. There are a lot of attractive buildings in the city and it looks really beautiful at night.

There's a big train station and from here the trains go all over Poland. There's also a bus station near the old town. The buses go to many European cities, so it's easy to visit here. There's a famous speedway (motorbike racing) stadium and people go there with their families at the weekend. There are a lot of theatres, too: two drama theatres, two children's theatres, two musical theatres and several other theatre groups.

My favourite thing in Toruń is the gingerbread. People come from many different places in Poland to eat it. There's even a gingerbread museum.

Toruń is a great place to live and visit. Come and say hello!

b Read the article again. Are the sentences true (T) or false (F)?

- 1 Toruń isn't a big city.
- 2 The city is nearly 800 years old.
- **3** Toruń has many nice buildings.
- 4 It's difficult to get to Toruń.
- **5** The writer's favourite thing about Toruń is the theatres.
- **6** There's a museum for a special type of food.

3 a Read the Focus box. Where do we put adjectives?

Using word order correctly

Basic word order is:

Subject + verb + object

like my home town.

Adjectives come before nouns.

old buildings NOT buildings old

a great place NOT a place great

Or after the verb be.

The hotel is lovely.

The usual word order in long sentences is:

who? + what? + where? + who with? + when?

People go there with their families at the weekend.

- b Find more examples of the word order in the Focus box in the article.
- 4 Put the words in the correct order to make sentences.
 - 1 live in / city / I /an / interesting I live in an interesting city.
 - 2 live and work / People / there
 - **3** beautiful / in the city / There / some / parks / are
 - 4 have lunch / in summer / in the parks / People
 - 5 every weekend / a museum or gallery / I / with my friends / visit
 - **6** with his partner / Jamie / to the theatre / after work / goes
 - 7 is / The city centre / beautiful
- 5 Complete the sentences about your town or city.

1	There are a lot of	
2	I don't liko	

is a great place.

4 _____ new buildings.5 People _____ at the weekends.

6 The city centre _____

Prepare

- **6** a You're going to write a description of your favourite city. First, make notes about:
 - where it is
 - its size (small or big town/city)
 - who lives there
 - transport
 - places and buildings
 - things people do at the weekend
 - who visits the town/city and why
 - Decide the order of the information for your description.

Write

Write your description. Use the article in Exercise 2 to help you.

Develop your reading

- **Goal:** understand social media posts
- **Focus:** guessing new words



- Look at the photo and answer the questions. Where is the person? Why do you think they like this place?
- Work in pairs. Read the first three social media posts. Which one describes the place in the photo?

1@Mel

I'm lucky, I have the sea on my doorstep. In the evenings, I walk five minutes and I arrive at the beach. I go there and watch the <u>sunset</u>. Other people go there to look at the sunset, too. We all enjoy the beautiful red and orange sky above the water. I love it! What place do you love? #theplacellove

²@Sam

My husband and I stay in a cottage every winter. It's in a pretty village in the countryside and it's very quiet there. The cottage is tiny. It's only got one very small bedroom, but it's old and beautiful. Every evening, we sit in front of an open fire and read books. We leave our phones and other technology at home. It's wonderful. #theplacellove

3@Lou

My job is stressful and I have a lot of things to think about. It's tough for me to relax in the evenings so I go to the gym. I love it there. I quickly relax and stop thinking about work. I go home and sleep well. #theplacellove

4@Carl

#theplacellove is a big tree in a park. I go there in my lunch hour at work. I have a picnic under the tree – two or three different types of food, nothing special. I read my messages and listen to the birds. It's lovely, except when it rains!

5@Andy

There's a fantastic café called Molly's. I go there every Saturday at 11 a.m. and have brunch. The people there are friendly and the brunch is great. I sit at a table in the window and people watch. It's fun! #theplacellove

3 a Read the Focus box. Use the questions and answers in the box to guess the meaning of *sunset* in the first post.

Guessing new words

If you see a word you don't understand, you can try to guess the meaning. Ask these questions to help you:

- What kind of word is it, e.g. a noun, a verb, an adjective?
 - For example, *sunset* is a noun. It comes after *the*.
- Are there any more examples of the word?
 Underline them.
 - For example, watch the sunset / look at the sunset
- Look at the word. Do you understand any part of it?
 Is it like an English word you know or a word in your language?
 - For example, you probably know the word *sun* in *sunset*.
- Look at the words around the word. Can they help you understand the meaning?
 For example, in the evenings / enjoy the beautiful red and orange sky
- b Underline the word cottage in post 2 and the word tough in post 3. Answer each question in the Focus box about each word.
- c Answer the questions. Use your answers in Exercise 3b to help you.
 - **1** What does *cottage* mean?
 - a a country home
 - b a kind of room in a house
 - 2 What does tough mean?
 - a easy
 - **b** difficult
- 4 Read posts 1–3 again. Are the sentences true (T) or false (F)?
 - 1 Mel's home is near the beach.
 - 2 Mel watches the sunset alone.
 - **3** Sam's cottage is small.
 - **4** Sam spends time using a computer at the cottage.
 - **5** Lou has an easy job.
- 5 a Read posts 4–5. Write a list of words you don't know. For each word, answer the questions in the Focus
 - b Guess the meaning of the words in Exercise 5a. Then, check your ideas in a dictionary.
- Use your understanding of the vocabulary in posts
 4–5 to answer the questions.
 - 1 What kind of lunch does Carl have?
 - 2 When does Carl not like going to the tree?
 - **3** Why does Andy like Molly's café?
 - **4** What does Andy do at the café when he's eating?
- 7 Work in pairs and discuss the questions.
 - 1 What's your favourite place to be?
 - 2 Why is it special?

Develop your listening

- Goal: understand a short radio programme
- **Focus:** understanding weak forms



- 1 a Look at the photo and discuss the questions.
 - 1 Where do you think the people are?
 - 2 Is life easy or difficult in this place? Why?
 - b 4.11 Listen to a radio programme about life in very cold places. Are the sentences true (T) or false (F)?
 - 1 It's sometimes -40°C in Calgary.
 - **2** People in Calgary need to wear sunglasses in winter.
 - 3 You can walk around Calgary for eight kilometres without going outside.
- 2 a Read the Focus box. How do you think we pronounce the words in bold?

Understanding weak forms

When we speak, we don't pronounce every word clearly. They often include a sound called schwa /ə/. For example:

Articles

I work in **an** office.

People live in all kinds of unusual places around the world.

Prepositions

I walk **from** the train station **to** my office inside.

Verb be and do/does in questions

How **are** the streets?

How **do** people live?

and/but

It's warm and comfortable.

It's cold here in winter **but** it's also sunny.

b (1) 4.12 Listen and check.

4.13 Listen to the sentences and select the words you hear.

1 of/an 3 to/for 2 a/the 4 the/those

- 4 a 4.14 Listen to the next part of the radio programme and answer the questions.
 - 1 What does the man do every day in winter?
 - 2 Why is there no snow on some roads in Reykjavik?
 - **3** How many hours of sunlight are there in Reykjavik in
 - 4 How many hours of night are there in Reykjavik in summer?
 - **5** How long do people stay outside for in Yakutsk?
 - **6** What clothes does the man wear?
 - 7 What transport sometimes doesn't work in winter trains or cars?
 - b 4.15 Listen and complete the sentences.
 - 1 People don't need to pay _____ warm homes in
 - 2 I go outside every day and sit in ____ __ hot pool.
 - 3 The hot water also helps with ___
 - 4 It's not easy _____ drive around Iceland.
 - 5 Natural hot water goes under some _____ our roads.
 - **6** Some days it's -40°C here ______ people live normal
 - _ don't stay outside for very long.
 - **8** Clothes _____ important in cold places.
 - 9 Shops _____ schools usually stay open in winter.
 - 10 One big problem is our cars. _____ don't always start in winter.
- Work in pairs and discuss the questions.
 - 1 Would you like to live in a very cold place? Why/Why not?
 - 2 What do you need to live in a cold place?






Vocabulary

Places in a city

1 Put the letters in the clues in the correct order to complete the crossword.



Across

2 sposh

4 steacl

5 fifosec

7 ploice notiast

8 raggae

9 maduits

11 sub natiots 12 nitar stontia

Match ten of the words in Exercise 1 with the descriptions

ucs	criptions.
1	You send letters there.
2	You buy things there.
3	You watch musicals there.
4	You travel by train there.
5	You travel by bus there.
6	It's a very, very old building.
7	You take your car there for repairs.
8	Famous football teams play there.
9	You can swim or exercise there.
10	People work at desks there.

Down

1 treathe

10 rac prak

3 stop cioffe 6 strops trence

Grammar

there is/are

3 Choose the correct alternatives.

I hate my town, it's really boring. There aren't ¹a/any cinemas or theatres and it's very small. There 2're/'s a shop, but it's very small and there ³ isn't/aren't any nice things in it. There are 4a/any lot of cars in the town, so there 5're/'s a lot of air pollution. However, there are 6 some/any nice parks near my house. I often play football there with my friends and there's ⁷a/some nice football pitch. I'd like to move to a big city though.

4 Put the words in the correct order to make sentences or questions.

1	any / town / There / aren't / my / in / offices / .
	There aren't any offices in my town.

2 some/house/There/my/near/are/shop)s/
-------------------------------------	-----

3	shops / village / Are / your / any / there / in /?

4	a nost office	/Thoro	/icn't/	noar/mo	/

5	town / There	a police station /	isn't/my/in/.

	/	N - /	*h/		-4-4!	/!	/ +	17
ס	VOUI /	15 /	there /	a train	station.	/ IF1 /	LOWII.	/ (

7	There / shops / are / of / lot / a / .

8	OVER /	There's	/there	/ a narane /

q	VOLIT	/ anv /	/ shons	hoon \	/ Are	/ there	/town	/in	17

10	ls/	a car	park /	there	near.	/the	bank /	, .
----	-----	-------	--------	-------	-------	------	--------	-----

5 Use the prompts to write sentences with there is/are.

1	lot / museums / London.	
	There are a lot of museums in London.	

2	not /	р	laces fo	r youn	g peopl	e.
---	-------	---	----------	--------	---------	----

_	-!	/	4
-	cinema	/ IIIV	1()///()

4 not / police station / near here.

5 train station / next to my office.

6 not / theatre / my city.

7 not / garages / this area.



Vocabulary

Things in a home

1 Correct the spelling mistake in each sentence.

curtains

- 1 Open the certains, it's dark in here.
- 2 There's a big spider in the bathe!
- **3** We need to buy new furnitur for our house.
- **4** The glasses are in that cubboard.
- 5 There's a bath, but there's isn't a shauwer.
- 6 I'm in the gaden.
- **7** Put your clothes in the wardrove.
- **8** The car is in the garadge.



Complete the sentences with the words in the box.

	C	upboard	curtains	garage	shower	upstairs	wardrobe
	2 3 4 5	Why don' There's a Come on! We keep	t do you op ! Let's go an our bikes in	en the in the ba d look the	? throom up 	up there. It's really di ostairs. his clothes.	
3	Co	mplete t	he senten	ces with 1	the correc	t word.	
	1	That sho	p sells reall	y nice furr	niture for th	he g	
	2	It's dark o	outside; clos	se the c			
	3	Put the c	offee away	in the c		please.	
	4	Dad's in t	he g	with	his car. He	loves that	car.
	5	This f	is o	old. We ne	ed to buy a	a new sofa a	and chairs.
	6	The bath	room is d		, near the l	kitchen.	
	7	I have lot	s of clothes	in my w			
	8	There's s	ome cola in	the f			

Grammar

Articles

4 Choose the correct alternatives.

- 1 I put the dishes in *the*/- cupboard.
- 2 There's a/the TV in the kitchen.
- **3** I've got *a/the* cat and a dog. *A/The* dog's name is Leo.
- **4** This is *a/an* useful book.
- **5** We often play tennis at *the*/ weekend.
- **6** This is -/a lovely car.
- 7 There's *a/the* really comfortable bed in *a/the* bedroom.
- 8 Can you open a/the curtains, please?
- **9** Jia works at –/the night.
- **10** It's a/- nice room, but I don't like a/the carpet.

5 Complete the conversations with *a*, the or – (no article).

1	A:	Where are	keys?	
	B:	They're in	cupboa	ard.
2	A:	Is Poppy in	garde	n?
	B:	I don't know. Oper and look.	າ	curtains
3	A:	I've got two childrandgirl.	en –	boy
	B:	What'sgir	1's name	e?
4	A:	What time do you dinner?	usually	have
	B:	Around seven o'cl evening.	ock in	
5	A:	I really liked that h	nouse.	
	B:	Which one?		
	A:	one with		hia bedroom

6 Insert five definite articles and six indefinite articles into the text.

We don't have big house, but it's really nice inside. There are two bedrooms: big one and small one. Big one is where I sleep and small one is spare room. Downstairs, there's living room and kitchen. Living room is really bright. But my favourite thing about my house is garden. It's really big and in summer I like to sit outside and listen to music.



Vocabulary

Equipment

1 Match words 1–6 with meanings a–f.

- 1 backpack 2 batteries
- a This has food inside. **b** Carry things in this.
- 3 mirror
- **c** These give you electricity.
- 4 can
- **d** This helps you find places.
- 5 blanket
- e You can see yourself in this.
- 6 map
- **f** You sleep under this.

Complete the table with the words in the box.

boots bowl gloves hat knife sunglasses warm clothes water bottle

Things you use to eat/drink	Things you wear
bowl	



3 Complete the sentences with words in Exercises 1 and 2.

1	Always wear a	in the desert to keep cool.
2	I need my	– it's really bright out here.
3	Can I see the	? I think we're lost.
4	We need to wear	today — it's cold.
5	Put the keys in you	ırso they're safe.
6	Is there any water	left in the? I'm thirsty.
7	The radio's dead. H	lave we got any more?
8	Can I have the	to sleep under?
9	Cook the	of beans on the fire.
10	Weart	o keep your hands warm.

Grammar

need + noun, need + infinitive with to

4	Put the word	ls in the cori	ect order to	make sentences
---	--------------	----------------	--------------	----------------

1	a / need / You / map / take / to / .
2	some / eggs / We / need / .
3	warm/I/clothes/some/need/.
4	new / a / needs / She / laptop / .
5	sleep / to / some / I / get / need / .
6	to/a/We/fire/start/need/.
7	batteries / I / some / need / .
8	blanket / a / need / You / .
9	to / soon / We / leave / need / .
10	get / water / I / some / to / need / .

Choose the correct alternatives.

- 1 I need a/to buy new bag.
- 2 We need some/to money.
- 3 James need/needs some water.
- 4 I don't need to/a leave yet.
- 5 I need a/some AAA batteries.
- 6 You need to tell/tell her you're sorry.
- **7** We need *a/to check* map.

I / not need / money.

8 We need *a/to* ask someone for help.

6 Use the prompts to write sentences for each situation.

1 I'm late today. I / need / call my mother. I need to call my mother. 2 Let's have a picnic. We / need / buy / food. 3 They have a new baby. They / need / find / a new house. 4 I start work at 6 a.m. I / need / get up / early. **5** He has exams tomorrow. He / need / study. **6** I'm rich.

Functional language

Ask for information

L	Pι	Put the words in the correct order to make questions.				
	1	changing / the / are / Where / rooms / ?				
		Where are the changing rooms?				
	2	the / What / close / museum / does / time / ?				
	the / free / museum / Is /?					
	4	take / museum / Can / in / I / the / photos / ?				
	5	pay/Where/I/do/?				
	6	does / end / What / the / time / film / ?				
	7	a / near / ls / here / there / bank / ?				
	any / here / near / Are / toilets / there / ?					
	9	is / How / ticket / a / much / ?				

Match questions 1–7 with answers a–g.

- **1** Where's the gift shop?
- 2 What time does the next train to London leave?
- **3** Where do I pay?
- 4 Is there a café here?
- **5** Is the museum free?
- **6** How much is a ticket?
- **7** Can I take photos in the theatre?
- **a** At half past ten.
- **b** It's £5.
- c Yes, there is. It's on the fourth floor.
- **d** No, sorry, you can't.
- e No, it isn't, sorry. It's £10 per person.
- f It's near the museum exit.
- **g** At the front of the shop.

3 Complete the conversations with the words in the box.

C	an	How	Is	there	time
1				-	towels in the changing rooms?
2	A:			do	es the film finish?
3	A:		r		a ticket?
4		lt's £20.		take ph	otos?
5		Yes, you			oilet near here?
	B:	Yes, it's	dow	nstairs.	

Listening

1 (1) 4.01 Listen to five people describing the place where they all live. Is it a small town or a big city?



Listen again. Are the sentences true (T) or false (F)? Speaker 1

- 1 He doesn't like the town.
- 2 He thinks it's a good place for families.

Speaker 2

- 3 She thinks it's an interesting town.
- 4 She doesn't want to live there.

Speaker 3

- 5 He doesn't think the public transport is good.
- 6 He's got a car.

- 7 He thinks it's an interesting place.
- 8 He doesn't like his neighbours.

Speaker 5

- **9** She works in the town.
- **10** The big city is a long way away.

3a Choose the correct alternatives.

- 1 Speaker 1 says there are/aren't a lot of cars.
- 2 Speaker 2 says there are some/aren't any clubs.
- **3** Speaker 3 says there's one bus every *30 minutes/hour*.
- 4 Speaker 3 says you don't need/need to have a car there.
- **5** Speaker 4 thinks the people in the town are *quiet/friendly*.
- **6** Speaker 5 says there's a big city *30 minutes/an hour* away.

b Listen again and check.

4 Match the words in bold 1–3 with meanings a–c.

- 1 ... and it's **safe** to walk around.
- 2 I can't wait to **move away**.
- 3 I've got great **neighbours** and we often meet and do things together.
- a start living in a different place
- **b** the opposite of *dangerous*
- c people who live near you

Reading

1 Read the article about an unusual town. Why is it unusual?

- a There aren't any cars.
- **b** There isn't a school.
- c Most people live in the same building.
- **d** People don't live in buildings.

Read the article again. Are the sentences true (T) or false (F)?

- 1 Whittier is in Canada.
- 2 Around 200 people visit the town in the summer.
- 3 The weather is bad in the winter.
- 4 Almost everyone in the town lives together.
- **5** There's a school in the building.
- **6** You can drive to the town.

3 Read the article again and choose the correct option, a or b.

- 1 People visit Whittier in the summer a for work. **b** on holiday.
- 2 In the winter, people live in the same building because it's _____inside.
 - **a** warm **b** cold
- **3** There a place to send letters in the building.
 - a is b isn't
- 4 Children _____ go outside in the winter. **b** don't need to
 - a need to
- **5** Cars drive through the tunnel to the town.
 - a one way **b** both ways

Match the words in bold in the article with meanings 1-4.

- 1 This makes you warm inside in winter.
- 2 You can drive your car or walk under the ground through this.
- 3 big ships which take people on holiday, going to different places
- 4 people who live in a building, town, city, etc.

o you ever look outside your window in the morning, see that the weather's bad and decide to just stay in? There's a town called Whittier in Alaska, in the US, where people do exactly that every winter.

Whittier is a very small town with only around 200 **residents**. In the summer, there are a lot of tourists - around 700,000. During the summer, it is a busy tourist town: **cruise ships** stop there, people visit the countryside and it's all quite beautiful.

However, in the winter, it gets very cold and dark, so nearly all the residents live together in the same building. Because it's just one building, the **heating** is cheap. It's very big and there are lots of floors and apartments for people to stay warm in. But they don't just sleep there. There's also a post office, a doctor's, a police station, and even an inside park for children to play in. There isn't a school inside the building though. But there is an underground **tunnel** that connects the building to the school, so children don't need to go outside when the weather is bad.

The main way to get to the town is through another tunnel which goes through a mountain. It's quite small and cars can only go one way. The direction changes every 30 minutes.

There's something nice about living close to so many people. But it's important to have good neighbours!



Writing

1 Read Stephen's email to Ricardo. Why is he writing?

• • •

Hi Ricardo,

Thanks for your email. It's great that you're coming to visit from Brazil with work next month. We'd love you to come and visit. Our town isn't very famous, so it's a good idea for me to tell you a little bit about it.

I live in a small town called Tring. It's about 30 minutes from London, in beautiful countryside. A lot of people live here and work in London in the week.

It has everything you need: there's a post office, shops and there is even a small theatre! There's a big supermarket just outside town and we go shopping there on Saturday to buy food for the week. There isn't a big cinema, but there's a place where local people watch films outside in the summer. There are some nice cafés and restaurants in the town. People go to the restaurants with their families on Friday night and at the weekend. In the High Street there are some interesting shops and people come to Tring at the weekend to look around them.

There aren't any big parks, but there are three football clubs and a lot of other small sports clubs.

I like my home town. It's a small town, but it's a lovely place. I hope you like it, too.

Call me soon and we can arrange the details for your trip.

All the best Stephen



Read the email again. Are the statements true (T) or false (F)?

1 Tring isn't a big city.

2 Most people live and work there.

3 There isn't a cinema in Tring.

4 There are a lot of places to eat.

5 People visit Tring for the shops.

6 There's a big park.

3 Read the Focus box. Then read the text again and find three more examples of:

1 subject + verb + object 2 adjective + noun

Using word order correctly

Basic word order is:

Subject + verb + object

I like my home town.

Adjectives come before nouns.

a small town NOT a town small

beautiful countryside NOT countryside beautiful

The usual word order in long sentences is:

People go to the restaurants with their families who? + what? + where? + who with? +

at the weekend.

when?

- 4 Put the words in the correct order to make sentences.
 - 1 don't like / my city / l / .

I don't like my city.

- 2 live and work / People / there / .
- **3** great / There / some / shops / are / .
- 4 have lunch / in summer / in the park / People / .
- 5 every day / I / with my friends / go to school / .
- 6 with his brother / Jamie / after school / plays football / .

Prepare

- 5a Imagine a friend/colleague is visiting you from another country and wants to know about the town or city where you live. Write a reply with a description of your home town or city. First, make notes on what you'll write about. Use the ideas below to help you.
 - where it is
 - small or big town/city
 - who lives there
 - places and buildings there
 - things people do at the weekend
 - who visits the town/city and why
- **b** Decide on the order of the information for your reply.

Write

Write your reply. Use your notes in Exercise 5 and the Focus box to help you. Use the email beginning below.

Hi, Stefan,

Thanks for your email. It's great that you're coming to visit me next month. Here's some information about my town.



4A A nice area

Goal | talk about your city
Grammar | there is/are
Vocabulary | places in a city
GSE learning objective
Can say what's in a town (e.g. buildings, places) using basic words and phrases

4B Homes

Goal | describe your home Grammar | articles Vocabulary | things in a home

GSE learning objective

Can ask for and give very basic information about the home

4C Be prepared

Goal | discuss what to take on a trip Grammar | need + noun, need + infinitive with to Vocabulary | equipment

GSE learning objective

Can use brief, everyday expressions to describe wants and needs, and request information

4D English in action

Goal | ask for information

GSE learning objective

Can ask for basic information about an event (e.g. a concert or football match), using simple language

Roadmap video

Go online for the Roadmap video and worksheet.

Check and reflect

Review exercises and communicative activities to practise the grammar and vocabulary from the unit.

VOCABULARY BANK

4A Describing places

4B Things in a home

DEVELOP YOUR SKILLS

4A Develop your writing

Goal | write a description **Focus** | using word order correctly

GSE learning objective

Can write short, basic descriptions of places, people or things

4B Develop your reading

Goal | understand social media posts

Focus | guessing new words

GSE learning objective

Can guess the meaning of a few unknown words in a story from the context, if guided by questions or prompts

4C Develop your listening

Goal | understand a short radio programme **Focus** | understanding weak forms

GSE learning objective

Can identify key information (e.g. places, times) from short audio recordings, if spoken slowly and clearly

4A A nice area

Introduction

The goal of this lesson is for students to talk about their city. To help them achieve this, they will learn or revise *There is/are* and vocabulary related to places in a city.

Warm-up

Tell the class about your two favourite places in your town or city and your two least favourite places and say why you like/dislike them. Ask Ss to think of their two most and least favourite places where they live, and why. Give them a minute or two to choose what they are and make notes if they want to. When they are ready, put Ss in pairs to share their ideas. When they have finished, nominate a few Ss to share their ideas with the class and find out if other Ss agree.

Vocabulary and listening

- **1** Focus attention on the photos and elicit the answer to the first question, what they can see in the photos. Put Ss in pairs to discuss the remaining questions. When they are ready, ask a few Ss to share their answers with the class and have a brief class discussion.
- **2** Ss match the places with the pictures alone, then check in pairs. Monitor and help if necessary. Check answers as a class.

Answers: a theatre b police station c bus station d stadium e train station f shops g sports centre h post office i car park j castle k offices I garage

Vocabulary checkpoint

A *sports centre* is also sometimes called a *leisure centre* in the UK. A *garage* can be a place where cars are repaired or it can be a small building next to a house where people keep their cars or store things.

3a 4.1 Read the example with the class, then play the recording for Ss to listen and underline the stressed syllables. In feedback, write the words on the board and underline the stressed syllables (or invite Ss to the board to do so).

Answers: <u>bus station, car park, ca</u>stle, <u>ga</u>rage, <u>offices, police station, post office, shops, sports centre, stadium, theatre, train station</u>

Pronunciation checkpoint

Garage can also be pronounced /gəˈrɑːʒ/ in American English.

b Play the recording again for Ss to listen and repeat the words.

4a Read the first sentence with the class as an example and highlight that two answers are possible here. Ss decide which places the rest of the sentences refer to alone then check in pairs. Check answers as a class.

Answers: 1 stadium, sports centre **2** shops **3** post office **4** train station, bus station **5** garage

- **b** Ss write sentences for three other places. Monitor and help with vocabulary and ideas if necessary, writing any new words and phrases on the board.
- **c** When they are ready, put Ss in pairs to read out their sentences for their partner to guess. In feedback, ask Ss how many their partner guessed correctly.
- **5a 4.2** Play the recording for Ss to listen and note down the places in Ex 2 the speaker talks about, then check in pairs. Check answers as a class.

Answers: shops, police station, train station, bus station, castle

b Ss listen again and choose the correct alternatives, then check in pairs. Check answers as a class.

Answers: 1 a lot of 2 a 3 any 4 a lot of 5 some

Audioscript 4.2

So, in the centre there are a lot of shops. There's a police station and two train stations, that's good, but there isn't a bus station. There aren't any train stations in other parts of the town, such as at the castle. There are a lot of visitors to the castle, and it's difficult to get there. There's some green space near the centre which is nice.

VOCABULARY BANK 4A p139

Describing places

These optional exercises build on the lexical set in the vocabulary section.

1a Elicit the first answer as an example. Ss match the adjectives with the photos alone then check in pairs. Check answers as a class.

Answers: 1B 2C 3I 4D 5H 6J 7A 8E 9G 10F

b Read the example with the class then Ss describe their town or city in pairs. In feedback, nominate a few Ss to share their answers with the class.

Optional alternative activity

 $Stronger\ classes$ can complete Ex 1a at home then do Ex 1b in the next class.

Further practice

Photocopiable activities: 4A Vocabulary, p166

Grammar

There is/are

6 Ss read the grammar box and choose the correct alternatives. Point out that they can use the examples in the box to help. Check answers as a class and be prepared to give further explanations and examples if necessary. For example, *uncountable* means you can't 'count' it e.q. *space*, *water*, etc.

Answers: 1 singular **2** plural **3** big **4** plural **5** uncountable

GRAMMAR BANK 4A pp.122–123

Stronger classes could read the notes at home. Otherwise, check the notes with Ss, especially the use of the verb *be* with singular, plural and uncountable nouns. In each exercise, elicit the first answer as an example. Ss work alone to complete the exercises then check their answers in pairs. In feedback, elicit Ss' answers and drill the questions. Ss can refer to the notes to help them.

Answers:

- A 1a 2 any 3a 4 are 5 isn't 6 Are 7 some
 8 a lot of 9 some 10 aren't 11 a lot of 12 ls there
 B 1a 2 aren't 3 are 4 any 5 a 6's/is 7 are 8 of 9 any
- **b 4.4** Ss mark the linking alone then compare in pairs. Play the recording for Ss to check their answers then check answers as a class by writing the sentences on the board and drawing the linkings.

Answers:

- 1 There are some cafés.
- 2 There isn't a hospital.
- **3** There are a lot of parks.
- 4 There aren't any garages.
- c Play the recording again for Ss to listen and repeat, copying the linking.
- **8** Ss choose the correct alternatives alone then check in pairs. Check answers with the whole class and ask if this description is similar to where they live.

Answers: 1 are 2 some 3 a 4 any 5 there's 6 isn't 7 a lot of

9a Ss complete the sentences alone, then check in pairs. Check answers as a class.

Answers: 1a 2a 3lot 4 some 5 any 6 a 7lot

b Read the example with the class. If you're from a different city to the students, then demonstrate by talking about your home town. Ss discuss which of the sentences are true for where they live. In feedback, ask a few Ss to share their answers with the class.

Further practice

Photocopiable activities: 4A Grammar 1, p164; 4A Grammar 2, p165

Speaking

Prepare

10 Divide the class in half: Student As and Bs, and then put Ss in pairs. Explain that they're planning to move to a new town and direct them to the relevant pages. Ask them to plan what to say about how many of each thing there is in each town. Monitor and help them decide what to say and which quantifiers to use if necessary.

Speak

- **11a** Put Ss in A/B pairs with one person from each of the two groups in Ex 10. Ss take turns asking and answering about each other's town e.g. *How many shops are there? There are a lot of shops*, etc. Monitor and make notes on Ss' language use for feedback later.
- **b** Go through the Useful phrases with the class. Ask Ss to work together to decide where they'd like to move and why. When they have finished, ask each pair to justify their decision to the class. Give Ss feedback on their use of language.

Reflection on learning

Write the following questions on the board: What's the most difficult thing in today's lesson? What can you do to work on this more?

Put Ss in pairs to discuss the questions. When they have finished, ask if anyone wants to share their ideas with the class, but don't force them to if they'd rather not.

Homework ideas

Grammar bank: 4A Ex A–B, p123 **Workbook:** Ex 1–5, p22

App: grammar and vocabulary practice

Fast route: continue to Lesson 4B

Extended route: go to p95 for Develop your writing

4B Homes

Introduction

The goal of this lesson is for students to describe their home. To help them achieve this, they will learn or revise articles and vocabulary related to things in a home.

Warm-up

Collect some photos of different types of rooms and homes. Put Ss in pairs and ask them to think of an adjective they've learnt on the course so far to describe each photo. Add each adjective to the board, asking what else each could be used to describe.

Vocabulary

Things in a home

1 You might want to pre-teach or elicit the difference between flat (a home on one floor, usually part of a building and also called apartment) and house (a home with two or more floors, often with a garden). Ss discuss the questions in pairs. In feedback, ask a few Ss to share their answers with the class.

Optional extra activity

Books closed. On the board, elicit the following rooms in a house: *living room, kitchen, bathroom, bedroom.* Arrange the class in four groups and assign one of the rooms to each group. Give each group a few minutes to think of and write as many types of furniture for that room that they can think of. While they are doing this, divide the board into four sections and write a name of a room at the top of each one. When they are ready, give out a board pen to each group and ask them to come to the board and write the names of the furniture they thought of. Correct any errors with the class and award a point for each correct piece of furniture. The group with the most points wins.

2a Ss match the words with the pictures alone then check in pairs. Check answers as a class and drill the words chorally and individually. In monolingual classes, you could check understanding by asking Ss how they say each of the words in their first language.

Answers: A upstairs B wardrobe C curtains D shower E bath F downstairs G cupboard H fridge I furniture J garage K garden

b Ss complete the sentences alone then check in pairs. Check answers as a class.

Answers: 1 cupboard 2 furniture 3 curtains 4 fridge 5 bath 6 wardrobe 7 garden

c Focus attention on the photos and put Ss in pairs to discuss which of the things in Ex 2a they can see. Elicit answers from the class.

VOCABULARY BANK 4B p140

Things in a home

These optional exercises build on the lexical set in the vocabulary section.

1a Elicit the first answer as an example. Ss match the words with the photos alone then check in pairs. Check answers as a class

Answers: A light B shelf C bin D mirror E plate F towel G sheet

- **b** Ss discuss which rooms they can find the things in in pairs. When they are ready, check answers as a class.
- c Read the examples with the class then Ss discuss the question in pairs. In feedback, nominate a few Ss to share their answers with the class.

Optional alternative activity

Stronger classes can complete Ex 1a at home then do Exs 1b and 1c in the next class.

Further practice

Photocopiable activities: 4B Vocabulary, p169

Reading

3a Focus attention on the text and elicit that it's an advertisement for a home. Give Ss a minute to read it quickly and decide which is the correct answer to the question. Check the answer as a class.

Answer: b

b Ss read the advertisement again and answer the questions, then check in pairs. Check answers as a class.

Answers:

- 1 the furniture in every room, the shower, the bath
- 2 three
- **3** two of the bedrooms; the kitchen (it has 'a big fridge and lots of cupboard space')
- 4 a fridge and lots of cupboards
- 5 two garages and a big garden
- **c** Ss discuss the questions in pairs. In feedback, elicit Ss' ideas and ask a few Ss if they'd like to live there

Grammar

Articles

4a Write on the board: I have two pets: dog and cat. Dog's name is Poppy and cat's name is Colin. Ask: Is this sentence correct? (No) What's missing? Elicit the missing articles. If Ss are finding it difficult, point to the places where the articles are missing and ask: What goes here: a or the? (Correct sentence: I have two pets, **a** dog and **a** cat. **The** dog's name is Poppy and **the** cat's name is Colin.) Ask: Why do we use a/the here? Elicit Ss' ideas but don't give any answers yet. Ss read the grammar box and choose the correct alternatives alone then check in pairs using the examples to help them. Check answers as a class.

Answers: 1 a/an 2 the 3 no article

b Read the first sentence with the class and focus attention on the article. Ask: Which rule in the grammar box does this go with? (rule b as there's only one garden outside the house). Ss match the rest of the sentences with the rules in pairs. Check answers as a class and elicit why we use the article in each sentence.

Answers:

- **1** b (only one garden outside the house)
- **2** b (the phrase in the evening)
- **3** a (first time one sofa is mentioned), b (only one living room)
- **4** c (second time the curtains are mentioned)
- **5** d (the phrase at work)

GRAMMAR BANK 4B pp.122–123

Stronger classes could read the notes at home. Otherwise, check the notes with Ss, going through each of the uses of each article. Ss work alone to complete the exercises then check their answers in pairs. In feedback, elicit Ss' answers and ask them to explain them. Ss can refer to the notes to help them.

Answers:

- A 1 a the sea (there's only one)
 - 2 Correct
 - **3** the a nurse (one of many/before a job)
 - 4 to the work (expression)
 - **5 the** US (one of a few countries that includes *the*)
 - 6 an a school (expression)
 - **7** Correct
 - 8 the small towns (plural noun, talking generally)
 - **9** a very nice people (plural noun)
- **10** the Barcelona (no article before city names)
- 11 an a TV (before a consonant sound)
- 12 the afternoon (expression)
- B 1a 2 3 The 4 the 5 The 6 the 7a 8a 9 The 10a 11 12 the

5a 4.5 Model the two ways of saying *the*: short (/ðə/) and long (/ði:/). Play the recording for Ss to listen and say which type they hear in each sentence. Check answers as a class.

Answers:

the is a short sound ($/\delta_{\theta}$) before a consonant sound (i.e. in sentences 1 and 2).

the is a long sound (/ δi :/) before a vowel sound (i.e. in sentences 3 and 4).

- **b** Play the recording again for Ss to listen and repeat. Drill the sentences if necessary, both chorally and individually.
- **6** Ss complete the sentences alone then check in pairs. Check answers as a class.

Answers: 1 a 2 the 3 a 4 - 5 a; The 6 -; the 7 -; the 8 the; the

- **7a** Read the example with the class then ask Ss to complete the sentences about their home. Monitor and make sure they're using articles correctly.
- **b** Read the example with the class. Tell Ss to use the sentences in Ex 7a, but that they can also expand on these to give a fuller description of their homes. In feedback, ask a few Ss to describe their partner's homes to the class.

Further practice

Photocopiable activities: 4B Grammar 1, p167; 4B Grammar 2, p168

Speaking

Prepare

8a • 4.6 Pre-teach estate agent (= someone who sell homes). Tell Ss they're going to listen to someone called Mark call an estate agent to ask about a flat. Play the recording for Ss to tick the things he asks about then check in pairs. Check answers as a class.

Answers: All except the neighbours and parking. The estate agent mentions the neighbours but Mark doesn't ask about them.

b Read through the questions with the class so Ss know what they are listening for. Play the recording for Ss to listen again and answer the questions. Ss check answers in pairs. Play the recording again if Ss want you to, then check answers as a class.

Answers:

16 2 a sofa, a dining table and chairs 3 a shower and a bath

4 yes (but it's not private) 5 five minutes away

6 £600/month

Audioscript 4.6

Estate agent: Hello. Cathy speaking.

Mark: Oh, hi. My name's Mark Edwards. I'm calling about the flat

on West Street.

Estate agent: Oh yes, are you looking for somewhere to live?

Mark: That's right. I've got some questions about the flat. Is it a

large flat?

Estate agent: It's not very large but it's not small. It's a good size for one

person. It's modern and very comfortable.

Mark: How many rooms are there?

Estate agent: There's a hall, then there's a living room, a kitchen, a

bathroom and two bedrooms.

Mark: Is there furniture in the flat?

Estate agent: Yes, there is. There's a sofa and dining table and chairs

in the living room. There's a double bed and cupboards in both bedrooms. In one of the bedrooms, there's also a

desk and a chair.

Mark: Oh great, I sometimes work at home. Is there a shower in

the bathroom?

Estate agent: Yes, there's a shower and a bath. **Mark:** Fantastic. Is there a garden?

Estate agent: Um, yes. There's a garden for everyone in the building.

It's not private but it's very pretty. Some of the neighbours sit out and read or have their breakfast there. It's large so you can find a quiet place to sit. OK. Are there any shops and cafés near the flat?

Estate agent: Yes, there's a small supermarket about five minutes away. The flat's in a quiet area but there are other shops

and cafés about a fifteen-minute walk away. There's a

bus stop nearby, too.

Mark: Great. How much is the flat?

Estate agent: It's £600 per month. Are you interested?

Mark: Yes, I'd like to see it, please.

Estate agent: Good. Are you free tomorrow at 11 a.m.?

Mark: Yes, I am.

Estate agent: Meet me in front of the gate to the building and I'll show

you around.

Mark: Great, see you then!

9 Put Ss in A/B pairs and direct them to the relevant pages to read and follow the instructions. Monitor while Ss are preparing and help with ideas if necessary.

Speak

Mark:

10a Go through the Useful phrases with the class and check understanding. When they are ready, put Ss in their pairs again to carry out the roleplay. While they are speaking, monitor carefully and listen for Ss' use of articles, noting down any common errors and examples of good language use for feedback later.

b Ask each Student B in turn to tell the class if they'd rent the flat or not and why. Give Ss feedback on their language use as a class.

Reflection on learning

Write the following questions on the board:

Which vocabulary from today's lesson is most useful for you? How will you continue practising articles in the future?
Put Ss in pairs to discuss the questions. When they have finished, ask if anyone wants to share their ideas with the class, but don't force them to if they'd rather not.

Homework ideas

Ex 7b: Write a description of your home. **Grammar bank:** 4B Ex A–B, p123 **Workbook:** Ex 1–6, p23

App: grammar and vocabulary practice

Fast route: continue to Lesson 4C

Extended route: go to p96 for Develop your reading

4c Be prepared

Introduction

The goal of this lesson is for students to discuss what to take on a trip. To help them achieve this, they will learn or revise *need* + noun, *need* + infinitive with *to* and vocabulary related to equipment.

Warm-up

Tell the Ss this situation:

There is an emergency and you have to leave your house immediately. You can only take three things with you, not including your mobile phone. What do you take and why?

Tell Ss the three things you would take and why (e.g. *I'd take my guitar because I play it every day*), then give them a minute to think about what they would take. When they are ready, put Ss in small groups to share their objects. In feedback, nominate a student from each group to share anything interesting they found

out with the class.

Vocabulary and listening

Equipment

1a Focus attention on the photos and elicit what Ss can see. Introduce the topic by asking if Ss ever watch any TV shows about surviving in extreme situations and/or if they like this type of TV show. Ss match the places with the photos in pairs. Check answers as a class.

Answers: 1B 2A 3C

b Ss discuss the questions in pairs. In feedback, elicit Ss' answers and have a brief class discussion.

- **2a** Ss match the words with the pictures alone then check in pairs. Don't give any answers yet.
- **b 4.7** Play the recording for Ss to check their answers then check with the class.

Answers: a knife b hat c blanket d bowl e boots f backpack g mirror h sunglasses i gloves j warm clothes k water bottle l batteries m map n can

- **c** Play the recording again for Ss to listen and repeat. It may be worth pointing out that using *can* for a food container is generally considered American English. In British English, we usually use *can* for drinks (e.g. *a can of cola*).
- **3** Read the examples with the class then Ss discuss in pairs. In feedback, elicit their ideas and find out if other Ss agree. Ask them what other things would be useful in each place.

Further practice

Photocopiable activities: 4C Vocabulary 1, p172

4a �� **4.8** Tell Ss they are going to listen to an expert talking about how to survive in one of the places in Ex 1a. Play the recording for Ss to listen and answer the questions then check in pairs. Check answers as a class.

Answers:

- 1 the Atacama desert
- 2 warm clothes, hat, mirror, water bottle
- **b** Read the sentences with the class and elicit possible answers, but don't give any yet. Play the recording again for Ss to complete the sentences then check in pairs. If necessary, play the recording a third time, then check answers as a class.

Answers: 1 clothes 2 be 3 move 4 hat 5 get 6 water

c Ss discuss if they agree with Chris's advice in pairs. In feedback, elicit their ideas and find out if other Ss agree.

Audioscript 4.8

Presenter: It's the middle of the night, and you're lost in the Atacama

Desert. Do you know what to do? Well, Chris Hall does. He's an ex-soldier who knows what to do in difficult situations.

Chris, what's your advice?

Chris: First, you need warm clothes. A lot of people think it's

always hot in the desert, and this is true in the day, but at night it's very cold, so you need to be warm. This is the best time to move, too. You need to move at night, because in the

day it's very, very hot.

Presenter: Really? So what about when day comes?

Chris: This is the time to rest. You need to get out of the sun if

possible. You need a hat so you can cover your head. This is very important. You need to get help, so a small mirror is good to use the sun to get attention. Stay where you are

and write 'help' in big letters in the sand.

Presenter: And what about water?

Chris: You need to drink a little water and often, and you need a

water bottle to carry it. Only eat a little because your body

needs water to take food in.

Presenter: Thanks, Chris. That's really useful advice. I hope I never

need it!

Grammar

need + noun, need + infinitive with to

5a Ss read the grammar box and choose the correct alternatives. Encourage them to use the examples to help. Check answers as a class.

Answers: 1 noun 2 between 3 infinitive

b Ss can do this exercise orally in pairs. When they have finished, go over each sentence with the class.

Answers: 1 noun **2** infinitive with *to* **3** infinitive with *to* **4** noun **5** infinitive with *to* **6** noun

GRAMMAR BANK 4C pp.122–123

Stronger classes could read the notes at home. Otherwise, check the notes with Ss. Ss work alone to complete the exercises then check their answers in pairs. In feedback, elicit Ss' answers and drill the questions. Ss can refer to the notes to help them.

Answers:

- **A 1** We need some bread.
 - **2** Do you need to take some water?
 - 3 I need a new laptop.
 - 4 They don't need to leave early.
 - 5 She needs to leave soon.
 - **6** Do we need any more drinks?
 - **7** Do you need some help?
 - 8 He doesn't need to drive.
 - 9 I don't need a shower.
- 10 What do I need to do?
- **B** 1 He needs hot water.
 - 2 I don't need to go early.
 - 3 They need to study more.
 - 4 Do you need food?
 - 5 We don't need a blanket.
 - 6 Do we need to tell them?
 - 7 I need to go home.
 - 8 Do you need to sit down?
 - 9 She doesn't need your help.
 - 10 We need some food.
- **6a 4.9** Ss listen and decide if *to* and *a* are stressed or unstressed. Check the answer as a class.

Answer: unstressed (/tə/and/ə/)

- **b** Play the recording again for Ss to listen and repeat.
- **7** Read the example with the class. Remind Ss that they need to decide first if the word in brackets is a noun or verb, then write the sentence accordingly. Check answers as a class and write the sentences on the board (or invite Ss to do so).

Answers:

- 1 You need to walk slowly in the day.
- 2 I need a bowl.
- **3** She needs gloves because it's cold.
- 4 We need to stay dry.
- 5 You need to find food.
- **6** They need a water bottle when it's hot.
- 7 I don't need to take a mirror
- 8 They don't need hats or gloves.

8a Read the first situation and the examples with the class, then elicit any other ideas Ss have (e.g. *I need a mobile phone. I need to know where I am.*). Ss write their sentences for each situation alone. Monitor and help with vocabulary if necessary, writing any new words and phrases on the board.

Suggested answers:

- 1 I need a map. I need to use public transport.
- 2 I need some water. I need to wear a hat.
- 3 I need warm clothes. I need to start a fire.
- 4 I need a good teacher. I need to practise.
- **5** I need smart clothes. I need to prepare.
- 6 I need a good recipe. I need to cook a lot of food.

b Put Ss in pairs to share their sentences. In feedback, ask: Were any of your sentences the same?

Further practice

Photocopiable activities: 4C Grammar 1, p170; 4C Grammar 2, p171

Speaking

Prepare

9a () **4.10** Tell Ss that they are going to decide what they need in a specific situation. Tell Ss that Gavin and Kirsten are talking about what they need in one of the places in Ex 1a. Play the recording for Ss to listen and decide which place they're talking about. Check answers as a class.

Answer: the Amazon rainforest

b Ss listen again and identify which things they decide to take, then check in pairs. Check answers as a class.

Answers: knife, blanket, can, water bottle

Audioscript 4.10

Kirsten: Oh, this is a fun quiz. We're in the rainforest and we can only

have five objects from this list. Here, have a look.

Gavin: OK, so what do we need first?

Kirsten: Well, I think first we need to find somewhere to sleep under

the trees, then we need to build a fire.

Gavin: So we need a good knife, right? So we can cut wood for a fire. **Kirsten:** Oh, good idea! And we can use the blanket to make a place to

sleep under.

Gavin: What about food?

Kirsten: We need the bowl to cook with.

Gavin: Yes, or ... Kirsten: What?

Gavin: I think we need the can. After we eat the food in it, we can use

it to cook things in.

Kirsten: OK, but water is more important. We need to drink so we need

the water bottle.

Gavin: Of course. How many things is that? **Kirsten:** Four. So we can have one more.

Gavin: Hmm ... oh, I know. We need to carry these things in something,

so let's take the backpack. Or we need to know where we are

so perhaps we need the map ...

Kirsten: Or what about a mirror or batteries for a phone because we

need to get help ...?

10 Tell Ss they are lost on an island and they need to choose five objects from Ex 2a. Give them plenty of time to choose which objects they need and also to prepare a strong reason why they need each one. Monitor and help with ideas and vocabulary if necessary.

Speak

- **11a** Go through the Useful phrases with the class. Ss take it in turns to say which five objects they need and why, then agree on five things together.
- **b** Put pairs together in groups of four and ask them to agree on five things as a group. As in Ex 10a, each side should say why they need their five things then try to agree on a list of five together. When they have finished, ask each group in turn to present their list of five things to the class and find out if other groups agree.

Reflection on learning

Write the following questions on the board:
Which phrases from this lesson are new for you?
What did you find most difficult in today's lesson?
What can you do to improve this in the future?
Put Ss in pairs to discuss the questions. When they have finished, ask if anyone wants to share their ideas with the

class, but don't force them to if they'd rather not.

Homework ideas

Grammar bank: 4C Ex A–B, p123 **Workbook:** Ex 1–6, p24

App: grammar and vocabulary practice

Fast route: continue to Lesson 4D

Extended route: go to p97 for Develop your listening

4D English in action

Introduction

The goal of this lesson is for students to practise asking for information. To help them achieve this, they will learn a range of phrases for asking if something is near, for asking and saying where things are and for asking about times, prices and permission.

Warm-up

Before the lesson, write the vocabulary from Lesson 4C on the board. Describe one of the words with a definition, e.g.: *You wear these when it's very sunny.* and ask Ss to guess the word (*sunglasses*). Put Ss in pairs to take turns to test each other in the same way, i.e. one student describes or defines a word for the other to guess.

1 Focus attention on the adverts and elicit what each one is for (a gym, a cinema and a museum). Give Ss a minute to read through the adverts then put them in pairs to discuss the questions. Check answers as a class.

Answers: 1 Adverts for a gym, a cinema and a museum.

2 From £39.99 a month **3** 20.10

4 An exhibition of maps of the world

2a 4.16 Tell Ss that they will hear three conversations related to the three adverts. Ss listen and match the conversations with the adverts then check in pairs. Check answers as a class and ask what information each person wants.

Answers:

- 1 Museum. The person wants to know if it's free, if she can take photos and if there is a gift shop.
- 2 Cinema. The person wants to know what time the next film starts, how much tickets are and where to buy them.
- **3** Gym. The person wants to know what time the gym closes, if there are towels in the changing rooms and where the changing rooms are.
- **b** Read the sentences with the class and elicit what kind of information is missing in each one (e.g. 1: an adjective, 2: an auxiliary verb, etc.), but don't give any answers yet. Play the recording for Ss to complete the sentences then check in pairs. Play the recording again if necessary.
- c Draw Ss' attention to the Useful phrases box, then ask Ss to check their answers to Ex 2b with the phrases in the box.

Answers: 1 free 2 Can 3 there 4 near 5 start 6 ticket 7 pay 8 close 9 any 10 Where

Teaching tip

Before doing a listening task, it's a good idea to go through the questions first and elicit ideas. This helps focus Ss on what they're going to be listening for.

Audioscript 4.16

1

- A: Excuse me, is the museum free?
- B: Yes, it is.
- A: Oh great. Can I take photos in there?
- B: No, I'm sorry you can't but we sell postcards of some of the paintings.
- **A:** Oh, I see. Is there a gift shop?
- **B:** Yes, there is. It sells some lovely things. It's near the exit.
- A: Fantastic, thank you.

2

- **A:** Hi. What time does the next film start?
- B: At er ... half past three.
- A: OK. How much is a ticket?
- B: It's £8 for adults and £5.50 for children.
- A: Thanks. Where do I pay?
- **B:** You can pay here or at the machine over there.
- A: OK, thanks.

3

- **A:** Excuse me, what time does the gym close tonight?
- B: At ten.
- **A:** Oh, good. And are there any towels in the changing rooms? I don't have one with me.
- **B:** No, but I've got one here you can take.
- **A:** Fantastic, thanks. Last question. Where are the changing rooms?
- **B:** Go down that hall. The ladies' is on the right.
- A: Thanks.

3a () **4.17** Read the example with the class then play the recording for Ss to underline the stressed words. With **weaker classes**, pause after each phrase to give Ss a chance to underline the words. Check answers as a class, writing the phrases on the board and underlining the stressed words.

Answers:

Is there a gift shop near here?

Are there any towels in the changing rooms?

Where are the changing rooms? The gift shop is near the exit.

What time does the next film start?

What time does the gym open on Sundays?

What time does the gym close tonight?

Is the <u>museum free</u>? <u>How much</u> is a <u>ticket</u>? <u>Where</u> do I <u>pay</u>? Can I take <u>photos</u> in the <u>museum</u>?

- **b** Play the recording for Ss to listen and repeat, practising the correct stress.
- **4a** Read the example with the class. Ss write the rest of the questions alone then check in pairs. Check answers as a class and write the questions on the board, or invite Ss to do so.

Answers:

- 1 When does the next train arrive?
- 2 Where's the ticket office?
- **3** How much is a ticket to London?
- 4 Is there a gym near here?
- 5 Where do I pay?
- 6 Is there a cinema (near here/in the town)? Are there any cinemas in the town?
- 7 Is the concert free?
- 8 Can I take food into the theatre?
- **b** Elicit the first question as an example and write it on the board. Ss write the rest of the questions alone then check in pairs. Check answers as a class.

Answers:

- 1 What time do the shops open?
- 2 How much is a taxi to the airport?
- **3** Is there a swimming pool near here?
- 4 Where do I pay for a train ticket?
- 5 What time is the last bus?
- **6** Are there any parks near here?
- **7** Where's the bus station?
- 8 Is the city museum free?
- c Ask a stronger pair to demonstrate the activity for the class first. Ss take turns to ask and answer the questions in pairs. In feedback, ask a few Ss to ask and answer some of the questions for the class in open pairs.
- 5 Arrange Ss in A/B pairs and direct them to the relevant pages to read their instructions. You could put As together and Bs together to plan their questions and information. Monitor and help if necessary.
- **6a** Ss practise their conversations for each of the situations in pairs. Monitor and make notes on Ss' language use for feedback later.
- **b** Assign new pairs. Ss swap roles and practise the conversations again. When they have finished, ask one or two pairs to perform their conversations for the class. Give the class feedback on their language use.

Reflection on learning

Write the following questions on the board:

What are the most useful phrases in today's lesson?
Where and when can you practise these in the future?
Put Ss in pairs to discuss the questions. When they have finished, ask if anyone wants to share their ideas with the class, but don't force them to if they'd rather not.

Homework ideas

Reflection on learning: Write your answers. **Workbook:** Ex 1–3, p25

App: grammar and vocabulary practice

Roadmap video

Go online for the Roadmap video and worksheet.

4 Check and reflect

Introduction

Ss revise and practise the language of Unit 4 using a combination of review exercises and more communicative activities, involving pairwork. The notes below provide some ideas for exploiting the activities in class, but you may want to set the review exercises for homework or use them as a diagnostic or progress test.

1 Elicit the first answer as an example and write it on the board. Ss complete the sentences alone then check in pairs. Check answers as a class and write the words on the board.

Answers: 1 park 2 post office 3 theatre 4 sports centre 5 bus station 6 stadium 7 police station

2a Ss complete the sentences alone then check in pairs. Check answer with the whole class.

Answers: 1 aren't 2 is 3 isn't 4 are 5 aren't 6 are 7 aren't 8 is

Optional alternative activity

Divide the board into four and write *is, isn't, are* and *aren't* in the sections. Arrange the Ss in small teams, then each turn, call out a number from 1–10. Someone from each team must come to the board and touch the relevant section relating to that sentence, e.g. *is* for number 8. The first team to do it correctly wins a point. The team with the most points at the end wins.

- **b** Read the examples with the class then put Ss in pairs to make the sentences true for their town or city. In feedback, nominate different Ss to read out each sentence for the class.
- **3a** Ss complete the sentences alone then check in pairs. In feedback, check answers and find out which sentences are true for Ss.

Answers: 1 isn't 2 are 3 There 4 any 5 isn't 6 some

b Ss discuss the question in pairs. When they have finished, ask a few
Ss to share their ideas with the class and find out if other Ss agree.
4a Ss complete the text alone then check in pairs. Check answers as a class

Answers: 1a 2a 3a 4a 5the 6the 7the 8a 9the 10 - 11the 12 - 13the 14the

- **b** Read the example with the class then put Ss in pairs to describe their favourite rooms. In feedback, ask one or two Ss to share their descriptions with the class.
- **5** Point out that the first and last letter of each missing word is given. Ss complete the sentences alone then check in pairs. Check answers as a class.

Answers: 1 garage **2** shower, bath **3** wardrobes **4** cupboards **5** furniture **6** curtains **7** fridge

6a Ss complete the sentences alone then check in pairs. Check answers as a class.

Answers: 1 gloves 2 batteries 3 sunglasses 4 can 5 knife 6 blanket

b Ss discuss the question in pairs. In feedback, elicit Ss' answers and ask for their reasons.

7 Ss complete the sentences and questions alone then check in pairs. Check answers as a class.

Answers: 1 do 2 don't 3 need 4 to 5 needs 6 doesn't

Reflect

Ask Ss to rate each statement alone then compare in pairs. Encourage them to ask any questions they still have about any of the areas covered in Unit 4.



Introduction

Ss revise and practise the language of Units 3 and 4 in a communicative game. This can be done after the Check and reflect page as a fun way to revise the language of Units 3 and 4. For this game, Ss can write numbers 1–6 on small pieces of paper and put them in a bag if dice are not available. All Ss place their counters on the START square. Ss take turns to roll the dice or take out one of the pieces of paper and move that number of squares along the board. When they land on a square they must follow the instructions on it. If their answer is incorrect Ss move back to the square they were on before. The first person to reach the FINISH square wins.

While Ss are playing, monitor and be on hand to adjudicate or help if necessary.

Answers:

- 1 do (*brush*, *wash* and *comb* are also possible)
- **2** (e.g.) the radio, music, etc.
- **3** She worries about her job.
- 4 lot
- 5 Ss' own answers
- **6** Ss' own answers
- **7** go
- **8** e.g. How can I help you?; Which time would you like?; Where do you want to sit?; Do you want to sit together?
- 9 an
- 10 She doesn't go to bed late.
- **11** the (*my*, *his*, *our*, etc. are also possible)
- **12** gloves
- **13** Do you ever go to the cinema alone?
- **14** much
- 15 watch
- **16** any
- **17** sunglasses
- **18** Ss' own answers
- **19** out
- **20** downstairs
- **21** get
- 22 How often does she go out on (a) Saturday night?/
 Does she often go out on (a) Saturday night?
- **23** does
- 24 Ss' own answers
- 25 Ss' own answers
- **26** Ss' own answers
- 27 play
- **28** a post office

4A Develop your writing

Introduction

Ss develop the skill of writing a description by learning how to use word order correctly.

Warm-up

Tell Ss the three best things and three worst things about your home town. Ask Ss to think of the three best and worst things about their home town and write them down. Monitor and help with vocabulary if necessary, writing any new words and phrases on the board. When they are ready, put Ss in pairs to share their ideas.

- **1** Focus attention on the photo. Ss discuss the questions in pairs. When they have finished, ask a few Ss to share their answers with the class, but don't give any answers yet.
- **2a** Ss read the article and check their answers to Ex 1. Check answers as a class.
- **b** Ss read the article again more carefully and decide if the sentences are true or false. Check answers as a class and ask Ss to correct the false sentences.

Answers:

- 1 T
- **2** F (The city is over a thousand years old. The castle is nearly 800 years old.)
- **3** T
- 4 F (it's easy)
- **5** F (it's the gingerbread)
- **6** T
- **3a** Read through the Focus box with the class and elicit the answer to the question.

Answer: before nouns and after the verb be

b Ss find more examples in the article alone then check in pairs. Check answers as a class.

Answers:

Basic word order: e.g. Toruń is a very old city; The buses go to many European cities; People come from many different places; Toruń is a great place to live and visit.

Adjectives come before nouns: e.g. small city; capital city; (very) old city; attractive buildings; big train station; old town; European cities; famous speedway stadium; drama theatres; children's theatres; musical theatres; great place

Long sentences: e.g. There are a lot of attractive buildings in the city and it looks really beautiful at night.; There's also a bus station near the old town.

4 Read the example with the class then ask Ss to write the rest of the sentences. Ss check in pairs. Check answers with the whole class and write them on the board.

Answers:

- 1 I live in an interesting city.
- **2** People live and work there.
- **3** There are some beautiful parks in the city.
- 4 People have lunch in the parks in summer.
- 5 I visit a museum or gallery with my friends every weekend.
- **6** Jamie sometimes goes to the theatre with his partner after work.
- 7 The city centre is beautiful.

Optional alternative activity

Do this exercise as a race. Ss compete to write the sentences as quickly as possible. The first student to complete all the sentences correctly wins.

5 Demonstrate by telling the class how you would complete the sentences about your town or city (or a town or city you know well). Ss complete the sentences then share their answers in pairs.

Prepare

- **6a** Tell Ss that they're going to write their own description of a city. Go through the points with the class, then give Ss plenty of time to make notes. Monitor and help with vocabulary if necessary, writing any new words and phrases on the board.
- **b** Give Ss a minute or two to decide on the order of their information. Be on hand to answer any questions they may have.

Write

7 Ss write their descriptions. When they have finished, put Ss in pairs and ask them to read each other's descriptions and say one thing they like and one suggestion to improve them.

Homework ideas

Workbook: Ex 1-6, p27

Introduction

Ss develop the reading skill of understanding social media posts by learning how to guess new words.

Warm-up

Write on the board: When you read and meet a new word, what do you do? You could make it clear by miming reading, meeting a new word, frowning and then ask: What do you do in this situation? Ss discuss what they do in pairs (e.g. ignore them, look them up, try to guess what they mean, etc.) When they have finished, elicit their ideas and have a brief class discussion.

1 Focus attention on the photo and discuss the questions as a class.

Answers: The person is in a living room in front of a fire. They probably like it because it's comfortable, warm, quiet, etc.

2 Focus attention on the social media posts and explain that one of them describes the place in the photo. Give them a few minutes to read the posts quickly and say which one it is. Check the answer as a class.

Answer: post 2 (@Sam)

3a Read the Focus box with the class. Elicit ideas about the meaning of *sunset* then ask Ss to look it up and check.

Answer: Sunset is the time of day when the sun goes away and you see a red or orange sky. The night then starts.

b Focus attention on the words in posts 2 and 3. Ss discuss the questions in pairs, then check with the whole class.

Answers:

cottage: It's a noun. There are two examples in the text. It's difficult to understand any part of it. *stay, one small bedroom, open fire* suggest it's some kind of building/home. *pretty village, old* and *beautiful* tell us that it's some kind of old home, maybe a traditional one.

tough: It's an adjective. There's only one example in the text. It's difficult to understand a part of the word. We could replace tough in It's tough for me to relax with easy or difficult. so I go to the gym [where] I quickly relax tells us that it must mean difficult.

c Encourage Ss to look up the words to check. Also encourage them to look for the pronunciation, collocations and other example sentences in a dictionary to see how it's used. Answer the questions as a class.

Answers: 1a 2b

4 Ss read the posts 1–3 again and decide if the sentences are true or false, then check in pairs. Check answers as a class and ask why they're true or false.

Answers:

- 1 T I walk five minutes and I arrive at the beach
- **2** F other people go there to look at the sunset, too
- **3** T The cottage is tiny
- **4** F We leave our phones and other technology at home
- **5** F My job is stressful
- **5a** Ss read the rest of the social media posts and make a list of words they don't know. When they have done so, put Ss in pairs to compare their lists and answer the questions about each one.
- **b** Ss guess the meanings in pairs, then look them up in a dictionary or online to check.
- **6** Ss read the posts again and answer the questions in pairs. Check answers as a class.

Answers:

- 1 He has a picnic a few different types of food.
- 2 When it rains.
- **3** It's friendly and the food is good.
- 4 He watches the people.
- **7** Ss discuss the questions in pairs. When they have finished, ask a few Ss to share their ideas with the class and have a brief class discussion.

Homework ideas

Workbook: Ex 1-4, p26

4c Develop your listening

Introduction

Ss develop the listening skill of understanding a short radio programme by learning how to understand weak forms.

Warm-up

Write on the board:

Think of a very hot place you've visited. Think of a very cold place you've visited. What was the temperature? Ss discuss in small groups.

1a Focus attention on the first photo and elicit what people can see, then put Ss in pairs to discuss the questions. When they are ready, ask a few Ss to share their ideas with the class.

b () **4.11** Write Calgary on the board and ask: Where is this? (Canada). Read the sentences with the class and elicit if they think each one is true or false, but don't give any answers yet. Play the recording for Ss to check their guesses and discuss in pairs. Check answers as a class and ask Ss to correct the false sentences.

Answers: $1F(-30^{\circ}C)$ **2**T 3F(for 18 km)

Audioscript 4.11

Presenter: People live in all kinds of unusual places around the world:

hot places, rainy places, dry places. But what is life like in a very cold place? Reporter James Larkin travels to three different cities around the world to find out.

James: Well, here I am in Calgary in Canada. It's sometimes minus 30

degrees centigrade here in winter. So how do people live?

Woman 1: Life here is good in winter. We do different winter sports like

skiing. It's fun!

Man 1: It's cold here in winter but it's also sunny so you need to

wear sunglasses almost every day. How are the city streets here in winter?

Woman 2: I don't often use the streets in winter. We have the Skywalk

so I walk from the train station to my office inside. We can walk eighteen kilometres around the city inside with the

Skywalk. It's warm and comfortable. I love it!

2a Read the Focus box with the class and elicit the answer to the question. Answer any other questions Ss might have.

b 4.12 Play the recording for Ss to listen and check, then play it again and ask Ss to repeat the words.

Answers:

James:

an /ən/ the /ðə/ from /frəm/ to /tə/ are /ə/ do /də/

but/bət/ or /bə/ (because we often drop the /t/ sound, particularly before a consonant sound)

3 () **4.13** Tell Ss that they're going to hear four extracts from the radio programme and they need to choose the word they hear in each one. Ss listen and choose the word then check in pairs. Check answers as a class.

Answers: 1 of 2 a 3 to 4 the

Audioscript 4.13

- 1 People live in all kinds of unusual places around the world.
- 2 But what is life like in a very cold place?
- 3 Reporter James Larkin travels to three different cities.
- 4 I don't often use the streets in winter.

4a 4.14 Focus attention on the second photo and elicit or tell Ss that it shows Reykjavík in Iceland, which is where the second part of the radio programme is from. Go through the questions with the class so they know what to listen for. Ss listen and answer the questions alone then check in pairs. Check answers as a class.

Answers:

- 1 He sits in a hot pool in his garden.
- 2 There's natural hot water under the roads.
- 3 Four or five
- 4 Three
- **5** Two or three minutes
- **6** A T-shirt, a shirt, a sweater, a coat, two pairs of trousers, gloves, a hat, a scarf and boots.
- 7 Cars

lames:

Audioscript 4.14

James: Now, I'm in Reykjavík in Iceland. There's natural hot water here and so people don't need to pay for warm homes in winter. It's free. There are also hot pools outside.

Man 2: I go outside every day and sit in a hot pool in my garden in lanuary and February. It's fantastic in really cold weather.

James: The hot water also helps with the roads.

Woman 3: It's not easy to drive around Iceland. We need to have special tyres on our cars so we can drive safely. But natural hot water goes under some of our roads in the city so there's no

snow on them. It's easy to drive on those roads.

There isn't much sunlight in winter in Iceland.

Woman 4: In December, we have just four or five hours of sunlight but in lune, we have only three hours of night time so it's OK!

James: This is Yakutsk in Russia. Some days it's minus forty degrees here but people live normal lives. They get up, go to work, go shopping and come home.

Man 3: We go outside but we don't stay outside for very long.

We walk to our car or to another building – just two or three minutes.

James: Clothes are important in cold places.

Man 4: We need to wear a lot of clothes. I wear a T-shirt, a shirt, a sweater and a big, thick coat. I wear two pairs of trousers! I also wear gloves, a hat and a scarf and I have big boots.

James: Shops and schools usually stay open in winter.

Woman 5: Life doesn't stop in winter. Shops open. The trains work every day. Sometimes the schools close but only in very, very cold weather. One big problem is our cars. They don't always

start in the morning!

James: So, life in a cold place is different. It's sometimes difficult but not always. Wear a lot of clothes, stay inside, enjoy a

lovely hot bath every day and do some snow sports. Then,

life is good.

b 4.15 Ss listen and write the missing words, then check in pairs. Check answers as a class.

Answers: 1 for 2 a 3 the 4 to 5 of 6 but 7 We 8 are 9 and 10 They

5 Ss discuss the questions in pairs. In feedback, nominate a few Ss to share their answers with the class and have a brief class discussion.

Homework ideas

Workbook: Ex 1-6, p25