# 3 FAMILY



## Get TH!NKING

Watch the video and think: who's in your family?



**OBJECTIVES** 

**FUNCTIONS:** 

**GRAMMAR:** 

**VOCABULARY:** 





# **READING**

1 Match the family members with the photos. Write 1–4 in the boxes.

1 brother and sister | 2 mother and son 3 father and daughter | 4 husband and wife

- 2 SPEAKING Work in pairs. Think of famous examples of the following.
  - 1 a husband and wife
- 3 a father and son
- 2 a mother and daughter
- 4 sisters
- 5 brothers

Kit Harington and Rose Leslie are a famous husband and wife.

- 3 SPEAKING Look at the photos on the next page.
  Do you know the people? Talk to a partner.
- 4 (1) 3.01 Read and listen to the article. Mark the sentences T (true) or F (false).

sentences i (true) or i (laise).	
O Emma Watson is English.	

D	Emma Watson is English.	T	
1	Her mother is a lawyer.		
2	She's got two brothers and three sisters		١

- 2 She's got two brothers and three sisters.3 Chris Hemsworth's grandmother is Dutch.
- 4 His wife, Elsa Pataky, is Spanish.
- 5 He has got three sons.

1 1

# FILM STARS AND THEIR FAMILIES

# EMMA WATSON

Emma Watson is a famous English actress. She is Hermione Granger in the Harry Potter films. Emma's mother and father are lawyers. Her mother's name is Jacqueline Luesby and her father's name is Chris Watson. They live in Oxford, in England.

She's got two sisters. They're twins. They're called Lucy and Nina. She's also got a brother called Toby and a brother called Alex. Emma is very busy. She's in many films and she is also a UN Goodwill Ambassador.

# CHRIS HEMSWORTH AND ELSA PATAKY

Chris Hemsworth is a famous Australian actor. He was born in Melbourne, in 1983, but his grandfather is Dutch and his grandmother is Irish. His wife's name is Elsa Pataky. She is a famous Spanish actress. They have got three children – two sons and a daughter. The two boys are twins. Their names are Sasha and Tristan. Their daughter's name is India Rose.

## TH!NK values

#### **Families**

5 Complete the sentences with at least one word from the list. Use a dictionary to help you.

friendly | generous | helpful interested in you | loyal | patient | strict

- 1 A good brother/sister is \_\_\_\_\_
- 2 A good father is \_
- 3 A good mother is \_\_\_\_\_
- 4 A good grandfather/grandmother is

6 SPEAKING Work in pairs and compare your answers.

I think a good brother or sister is helpful.

I think so, too.

## **GRAMMAR** Possessive 's

- Look at the sentences from the article on page 31. Then complete the rule.
  - 1 Emma's mother and father are lawyers.
  - 2 His wife's name is Elsa Pataky.

**RULE:** We talk about possession with noun + 's. Peter <sup>3</sup> sister = the sister of Peter

Look at the photos and write the correct words with 's.







0 <u>my sister's phone</u>

3









We use 's for both possessives and contractions. Tom's house is big. (The house of Tom is big.) She's my cousin. (She is my cousin.)

→ workbook page 28

## **VOCABULARY Family members**

(1) 3.02 Complete Nick's family tree with the words in the list. Listen and check.

aunt | brother | cousin | father | grandfather grandmother | mother | sister | uncle



**0** grandmother



1



Lucas



Amelia



Nick

Jasper







7

Look again at the article on page 31. Complete the sentences with the words in the list.

daughter | father | husband | son O Chris Watson is Emma's <u>father</u>. **1** Lucy is Chris Watson's \_\_\_\_\_. 2 Elsa Pataky's \_\_\_\_\_\_ 's name is Chris Hemsworth. 3 Tristan is Chris Hemsworth's \_\_\_\_\_

**SPEAKING** Work in pairs. Write three or four sentences about your family. Tell your partner.

My uncle Antonio is my mother's brother.

→ workbook page 30

# GRAMMAR Possessive adjectives

6 Look at the article on page 31. Complete the sentences with His, Her or Their and match them with the people. Then complete the table.

1		_ mother is a lawyer.	
2		_ sister is a famous	
	actress.		
3		_ daughter's name	
	is India Rose.		

- a Chris Hemsworth
- **b** Emma Watson
- c Toby and Alex

Subject	Possessive adjective
1	my
you	your
he	4
she	5
it	its
we	our
they	6

7 Complete the dialogue with the correct possessive adjectives.

Steve	Hello. <sup>0</sup> My name's Steve. What's <sup>1</sup> name?			
Jane	Hi. I'm Jane and this is Renata. She's Brazilian. She's here on holiday with <sup>2</sup> mother and father.			
Steve	Hi, Renata.			
Renata	Hi, Steve. How are you?			
Steve	Fine, thanks. So, you and			
	3 parents are from			
	Brazil?			
Renata	That's right – we speak Portuguese. It's <sup>4</sup> first language.			
Jane	Have you got any brothers or sisters?			
Renata	No, just me! And you?			
Jane	Yes, I've got two brothers.			
	<sup>5</sup> names are Phil and			
	Ricky. They love football! And they love Brazilian football!			
Renata	Great! My father is a football fan,			
	too – <sup>6</sup> favourite team			
	is Cruzeiro.			
	→ workbook page 28			

**LISTENING** 

8 (4) 3.03 Listen to three people talking about their family. Write 1–3 in the boxes.







9 (4) 3.03 Listen again. Complete the sentences. Write one word in each space.

1	Ina has got	cousins, but they're	in the US. Her
	brothers are very	to her.	
2	Jake's family is very his best friend.	His	George is
3	Maria's family is	•	
	Antonia. Their grandmo	other is very	and patient.

# **SPEAKING**

10 Complete the 'Me' table. Write the names of four people in your family who are important to you and a word to describe them.

Me

		Name	Adjective
- :	1		
-	2		
3	3		
_	1		

Partner

	Name	Adjective
1		
2		
3		
4		

- 11 Work in pairs. Ask your partner about their table. Write his/her answers in the 'Partner' table.
- 12 Tell the class about ...
  - a your table.

**b** your partner's table.



- (1) 3.04 Read and listen to the dialogue and answer the questions.
  - 1 Where are the two girls?
  - 2 Who is Ellie?
- Read the dialogue again and answer the questions.
  - 1 Is Lucky on the armchair?
  - 2 Is Lucky happy where she is?
  - 3 Are the family happy in the photo?
  - 4 Are Anna's mother and father in the photo?
  - 5 Is the boy Anna's brother?

Lottie	So, is <sup>o</sup> your bedroom?
Anna	No, it isn't! It's my sister Ellie's bedroom.
	Do you like it?
Lottie	I love <sup>1</sup> armchair here. And
	<sup>2</sup> cushions on the chair are
	great! But why are we in here?
Anna	My cat, Lucky. Look! She's on the bed.
	She's always there.
Lottie	Oh, yes. She's very beautiful. Can we take
	her to your room?
Anna	No, let's leave her here. She's happy
	here. Come on. Let's go to my room and
	watch a film.
Lottie	
	a nice photograph. Over there, next to
	the bed.
Anna	Yes, it's me and my family, on holiday in
	Turkey. We're all very happy!
Lottie	Cool. And is <sup>4</sup> your sister
	Ellie, there?
Anna	Yes, it is. That's Ellie.
Lottie	Oh, she's beautiful. And are
	two people your parents:
Anna	Yes, they are.
Lottie	
	to you? Is it your brother?
Anna	No, it isn't. That's my cousin. His name's
	Max. He lives in Turkey with his mother
	and father They're English teachers

(4) 3.04 Complete the dialogue with the words in the list. Listen again and check.

this (x2) | that (x3) | these | those



## **G** GRAMMAR this / that / these / those

Match the sentences with the pictures. Write 1-4 in the boxes. Then complete the rule.









- 1 This is my sister.
- 2 That's my brother.
- 3 These are my pens.
- 4 Those are my friends.

**RULE:** The words this and that are <sup>5</sup>singular / plural. The words these and those are <sup>6</sup>singular / plural.

We use this and these to talk about things that are <sup>7</sup>near to / far from us.

We use that and those to talk about things that are <sup>8</sup>near to / far from us.

Look at the pictures in Exercise 4 again. Complete the sentences with this, that, these or those.

0	Picture A: Is	this	_your phone?
1	Picture B: Are		your books?
2	Picture C: Are		your books?
3	Picture D: Is		_ your phone?

→ workbook page 29

#### **PRONUNCIATION**

this / that / these / those Go to page 120.

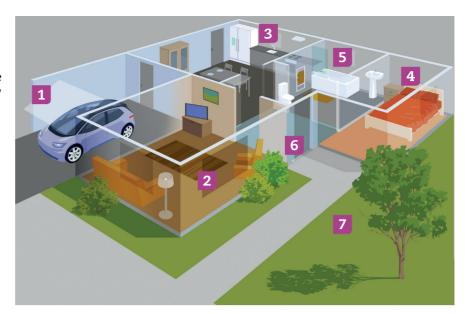


# VOCABULARY House and furniture


6 40 3.07 Match the rooms in the picture with the words. Write 1–7 in the boxes. Listen and check.

bathroom	
bedroom	
garage	1
garden	
hall	
kitchen	
living room	

7 (4) 3.08 Match the words with the photos. Write 1–8 in the boxes. Listen and check.



1 armchair | 2 bath | 3 bed | 4 cooker | 5 fridge | 6 shower | 7 sofa | 8 toilet



8 Complete the table with the words A-H from Exercise 7.

Living room	Kitchen	Bedroom	Bathroom

9 SPEAKING Work in pairs. Draw an unusual house.
Put the furniture in different rooms. Tell your partner about your house.

The shower is in the kitchen. The bed is in the bathroom.

→ workbook page 30



- 10 Think about your favourite room in your house. Answer the questions.
  - Which room is it?
  - Is it big or small?
  - What things are in the room?
  - What colours are the things in the room?
- **11** Write a description of your favourite room (about 50 words).

#### **DEVELOPING**

- Look at the photo. What are the three kids doing?
- (1) 3.09 Now read and listen to the dialogue. Why do Paul and Carla go?

Carla: Wow, what a cool photo! Abby: Thank you. Paul: Who are all those people? Abby: That's my family, of course, on holiday in Spain. Carla: Ah, OK. So, those are your parents and ... that's your brother? Abby: No, that's my cousin. My brother is this one, here. Carla: Really? Your cousin looks like your brother! Abby: I know! Read the dialogue again. Mark the statements T (true) or F (false).

1 It's a photo from a holiday in Spain. 2 Abby's sister looks like her brother.

3 It's almost time for lunch.



Excuse me. Hello, everyone.

Hello. Paul:

Mum: Abby, it's almost dinner time. Abby: Oh, right. Just a minute, Mum.

Carla: Come on, Paul. Let's go.

Abby: Sorry. Let's look at more photos tomorrow. Paul: Sure. That sounds great. See you, Abby.

**FUNCTIONS Paying compliments** 

#### **KEY LANGUAGE**

- 1 This is / These are [great / cool / awesome / ...].
- 2 He / She / It looks [nice / good / great / ...].
- 3 That's [great / fantastic / cool / ...].
- 4 What a nice [picture / photo / ...].
- 5 I really like ...
- Complete the dialogues with compliments from the Key Language box.

1	Α	This photo
	В	Thanks. I like it, too.
	Α	Is that your brother in the photo?
		He
	В	Yes, his name's Alex. He's 16.
2	Α	your shirt.
	В	Oh, thank you.
		Oh, thank you. The colours
		,

- 8 **SPEAKING** Act out the dialogues in Exercise 7. Then make new dialogues and act them out, too.
- **SPEAKING** Tick  $(\checkmark)$  the situations when you pay a compliment. Tell a partner what you can say.

I really like your poster.

1	It's a sunny day.	
2	Your friend's sister is in New York on holiday.	
3	There is a great poster on your friend's	
	bedroom wall.	
4	Your friend has a great new tablet.	

### Phrases for fluency

Find the expressions 1-4 in the dialogue. Who says them? How do you say them in your language?

4 They want to look at photos again next week.

1	Really?	3	Just a minute.
2	Oh, right.	4	Let's go.

Put the sentences in the correct order to make a dialogue.

То	m	Just a minute. Let me look at the map.
То	m	Thanks. Oh. Sally, this is the wrong map.
То	m	Thanks. Ah, we're on the right road. Let's go.
1 Sa	lly	Where are we?
Sa	lly	Really? Oh, right. Sorry. Here's the right map.
Sa	lly	OK. The map's here. Here you are.
Complete the dialogues with the expressions in Exercise 4.		

1 A I love this band. They're fantastic.

Α	This is a photo of my best friend.
В	She's very nice.
Α	Are you ready?
В	, where's my phone?
	Oh, here it is

\_\_\_\_\_? I don't like them.

6

2

3



# IFE COMPETENCIES

Someone says, 'goodbye'. You say, 'goodbye', too. Someone says, 'hello'. You say, 'hello', too. Someone says, 'How are you?' You say, 'Fine, thanks and you?' These are examples of having good manners – being polite when people talk to you.



- Watch the vlog. Who is Ben?
- Watch the vlog again. Write the words thank you, sorry and please under the pictures.







Read the dialogues. Who has good manners? How do you know? Find the polite words and phrases.

1

Olivia Hi, Suze.

Suze Hello, Olivia. This is my best friend, James.

Nice to meet you, Olivia. James

Olivia Nice to meet you, too, James. I love your shirt.

Really? I don't like it. Suze Olivia Oh, I think it's really cool.

lames Thanks, Olivia.

Suze Well, we're in a hurry. Bye.

Bye. James

Oh, OK. Goodbye, James. Bye, Suze. Olivia

2

Dad Hello, everyone.

Yeah. Felix

Tina Hi, Dad. How are you?

Dad I'm fine, thanks. Are you ready for dinner?

Tina Yes, please, Dad.

I'm really hungry. What is it? Felix

It's pasta today. Ready in half an hour. Dad

Great! I love pasta! Thanks, Dad. Tina

#### Me and my world

SPEAKING How do you say these words in your language? When do you use them?

hello please nice to meet you sorry thank you / thanks goodbye

SPEAKING Think about other polite things you say in your language. How important is being polite in your language?

### TIPS FOR HAVING GOOD **MANNERS**

- When you study a new language, learn the important words for showing good manners.
- Learn when to use them.
- Remember that things might be different in other countries or cultures.